Exchange Traded Products (ETPs)

- Introduction to ETPs
- Using ETPs in Investor Club/Stokvel accounts
 - Using ETPs in Portfolio Management

JSE ETP Seminar

18th May 2015

Mike Brown

Managing Director

etfSA.co.za

What Are Exchange Traded Products (ETPs)?

- They are securities traded on the JSE, like any other listed shares.
- They give access to a portfolio (Fund) of shares.
- The Fund typically tracks an index.



Components of FTSE/JSE Top 40 Index

Index Weights – Basket of Constituents (as at March 2015) FTSE/JSE Top 40 Index					
	Market Cap Weighted (%)		Market Cap Weighted (%)		
Anglo Platinum Ltd	0,33	Discovery	0,69		
Anglo American Plc	4,51	FirstRand Ltd	2,82		
Anglo Gold Ashanti Ltd	0,91	Growthpoint Properties Ltd	1,12		
Aspen Pharmacare Hldgs	1,81	Impala Platinum Holdings	0,59		
Barclays Africa Group	1,01	Imperial Holdings	0,55		
BHP Billiton Plc	10,02	Investec Ltd	0,45		
Bidvest Group Ltd	1,67	Investec Plc	1,09		
British American Tobacco	3,29	Intu Properties Plc	0,95		
Capital & Countries Prop	0,37	Kumba Iron Ore Ltd	0,16		
Compagnie Fin Richemont	8,78	Life Healthcare Grp Hldgs	0,67		

Components of FTSE/JSE Top 40 Index

Index Weights – Basket of Constituents (as at March 2015) FTSE/JSE Top 40 Index					
	Market Cap Weighted (%)		Market Cap Weighted (%)		
Mediclinic International Ltd	0,88	Remgro Ltd	2,08		
Mondi Ltd	0,46	RMB Holdings Ltd	0,78		
Mondi Plc	1,45	SABMiller Plc	10,26		
Mr Price Group	0,97	Sanlam Ltd	2,20		
MTN Group	6,95	Sasol Ltd	4,46		
Naspers Ltd -N-	11,27	Shoprite Holdings Ltd	1,20		
Nedcor	0,82	Standard Bank Group Ltd	3,42		
Netcare Ltd	1,01	Steinhoff International Hldg	2,63		
Old Mutual Plc	3,26	Tiger Brands Ltd	0,82		
Rand Merchant Ins Hldgs	0,54	Vodacom Group	0,82		
Reinet Inv Soc Anon	0,62	Woolworths Holdings Ltd	1,30		

The Case for ETPs

- You buy one ETP, but you own a whole portfolio (fund) of shares.
- Although you own a whole portfolio, you only pay for one share – brokerage and JSE settlement costs are only paid once and not for every share in the portfolio.

Buy one security and own a whole "basket" of shares on the JSE.



The Case for ETPs (continued)

- They are completely transparent at all times.
- Trade continuously and are highly liquid.
- Publically listed securities, with both FSB and JSE regulatory supervision.
- They only track indices so are pure "passive investments".
- 80% of SA active unit trust fund managers cannot outperform the index so you are always ahead of the average returns of most investors.
- Are ideal for long-term investment portfolios.



Percentage of Equity Managers **Underperforming the Index**

		3 Year	5 Year	10 Year
		(%)	(%)	(%)
A.	US Equity Managers vs S&P 500 Index	76,3%	88,7%	82,1%
В.	Global Equity Managers vs S&P Global 1200	73,6%	75,5%	79,2%
C.	SA Equity Managers vs FTSE/JSE All Share Index	79,1%	77,9%	84,2%
Source: Standard & Poors – Year End 2014 Spiva Scorecard.				

Quarterly Unit Trust Survey (December 2014).

The Home of Exchange Traded Funds[®]

ETPs Available on the JSE

Sector	Indices	Products	Comments
Broad Market	Top 40Equally Weighted Top 40	 Satrix 40 ETF RMB Top 40 ETF Satrix SWIX Top 40 BettaBeta EWT4 0 	"Own the market"
JSE Equity Sectors	INDI 25FINI 15Resources 10MidCap	Satrix INDI 25 ETFSatrix FINI 15 ETFRMB MidCap ETF	Market sector often outperforms the broad market. Enables tactical asset allocation strategies.
Bonds/Income Bearing Assets	 GOVI ILBI Preference Shares Money Market	 NewFunds GOVI ETF RMB Inflation-X ETF PrefTrax ETF NewFunds TRACI ETF 	Give higher yields than equities, lower capital gains.
Listed Property	SAPY Property Index	Proptrax SAPY ETFProptrax Ten ETF	Give high yields and capital gains.

Continued...

ETPs Available on the JSE (continued)

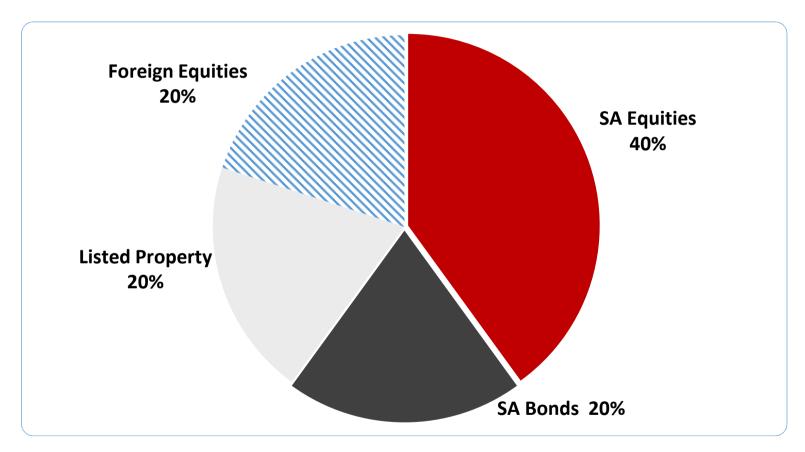
Sector	Indices	Products	Comments
"Foreign" Indices	World IndicesCountry Indices	 DBX Tracker World ETF DBX Tracker USA ETF DBX Eurostoxx 50 ETF DB China 	Exposure to global equities <u>also</u> rand hedge.
"Smart Beta"	RAFI/GIVI IndicesDividend IndicesStyle Indices	 NewFunds eRAFI ETFs Satrix DIVI CoreShares DivTrax NewFunds Shari'ah Top 40 	"Select" specific investment targets, styles or valuation systems.
Commodities	Single CommoditiesCommodity Baskets	 NewGold, NewPlat ETFs Africa Palladium / Platinum ETFs Standard Bank Silver, Oil, Wheat "Linker ETNs Standard Bank Africa Commodity Basket ETN 	Diversify into metal and other commodity markets directly.



Building Up Wealth R1000 per month in Satrix INDI 25 ETF

	Current Value*				
	1 Year	3 Year	5 Year	10 Year	20 year**
	(R)	(R)	(R)	(R)	(R)
Satrix INDI 25 ETF	13 370	52 450	118 540	404 500	3 842 000
* Current value of R1000 per month investment over 1-10 years for period ended 14 May 2015.					
** Extrapolated return based on 2004-2014 returns.					
Source: etfSA.co.za / Profile Data (14/5/2015).					
Note: Historic returns may not be	repeated in future.				

Simple Strategic Asset Allocation

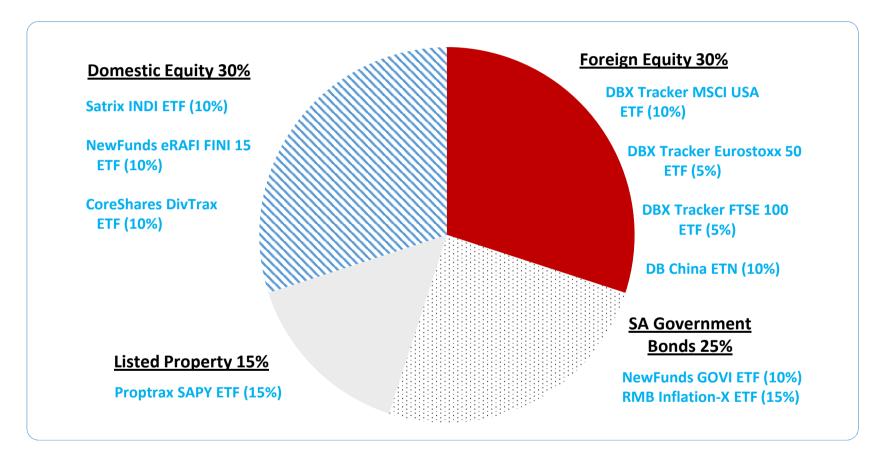


Balanced Portfolio Investment R5000 per month – R1000 per month in each ETF

	Amount Allocated		Value After 3 Years (R)	Value After 5 Years (R)	
	(%)	(R)	rears (it)		
SA Equities					
Satrix INDI 25 ETF	20%	1 000	52 450	118 540	
Satrix FINI 15 ETF	20%	1 000	52 700	110 440	
Foreign Equities					
DBX Tracker MSCI World ETF	20%	1 000	52 600	113 030	
SA Government Bonds					
RMB Inflation-X ETF	20%	1 000	40 800	76 100	
SA Listed Property					
Proptrax SAPY ETF	20%	1 000	48 600	99 450	
Total	100%	R5 000 pm	R247 150	R517 560	
Comparison					
Average SA medium equity balanced Unit Trust			R211 050	R408 600	
			(15% p.a. outperformance)	(21% p.a. outperformance)	



More "Diversified" Portfolio



Strategic Asset Allocation Portfolio

Illustrative ETP Portfolio R5 million lump sum investment					
Fund	Amount	Allocated	Current Value* after 3 year investment		
	(%)	(R)	ilivestillelit		
SA Equities					
Satrix INDI 25 ETF	10%	500 000	1 095 500		
NewFunds eRAFI FINI ETF	10%	500 000	1 396 300		
CoreShares DivTrax ETF	10%	500 000	891 900		
Foreign Equities					
DBX Tracker MSCI USA ETF	10%	500 000	1 193 700		
DBX Tracker Eurostoxx 50 ETF	5%	250 000	555 200		
DBX Tracker FTSE 100 ETF	5%	250 000	478 600		
DB China	10%	500 000	1 133 500		
SA Bonds					
NewFunds GOVI ETF	10%	500 000	616 000		
RMB Inflation-X ETF	15%	750 000	980 700		
SA Listed Property ETF					
Proptrax SAPY ETF	15%	750 000	1 340 000		
Totals	100%	R5 000 000	R9 681 500		

*	Current value of lump sum investment done 3 years ago (with dividends reinvested).		
Source	etfSA.co.za / Profile Date (6/5/2015).		
Note:	Historical returns may not be repeated in future.		



The Advantages of Using the etfSA Investor Plan for Discretionary Investments

- Will accept investments from R1000.
- Will process debit orders from R300 per month.
- Automatically reinvests dividends four times a year.
- Administration fee (0,4% 0,7% p.a.) is administered over
 12 months and covers all transactions over that period.
- Will facilitate third party investments
- Ideal for Investor Clubs/Stokvels.
- Can view accounts online at any time.

View: www.etfsa.co.za



etfSA.co.za "Bespoke" Portfolio Management Service

- "Personal" portfolio management service
- "Hands-on" structuring of ETP portfolios to manage
 - Investment targets
 - Income, capital or both
 - Risk preferences.
- "All-in" composite fee includes
 - Settlement & Custodianship
 - Administration
 - Financial Advice
 - Asset Management.
- Maximum fee: 1% per annum.
- Minimum investment: R1 million.



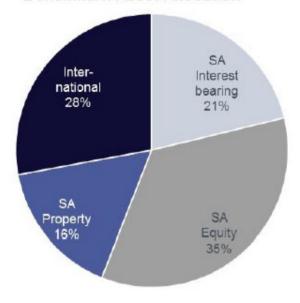
etfSA Retirement Annuity Fund

- Uses only ETPs in portfolio construction.
- Completely flexible contributions from
 - □ R5000 initial investment
 - R1000 lump sum additional investments
 - R300 per month debit orders
- Totally transparent portfolios, daily performance data, online statements.
- Costs 1,15% per annum in total.
- Top investment performance.
- Transfer from other RA Funds free of etfSA charges.



Strategic Asset Allocation (CPI +7% benchmark)

Benchmark Asset Allocation



Portfolio Investment Returns compared to Market Performance

(%)	6m	1уг	3yrs (pa)	5yrs (pa)	10yrs (pa)
Cash - ST Fixed Income Index (STeFI)	3.1	6.2	5.6	5.8	7.3
FTSE/JSE All Bond Index (ALBI)	3.3	11.5	8.1	9.3	8.6
FTSE/JSE All Share Index (ALSI)	11.2	14.8	20.1	17.2	19.2
FTSE/JSE SA Listed Property Index (SAPY)	18.3	38.3	24.2	21.8	22.1
MSCI World Index in ZAR (MXWR)	12.3	19.3	28.2	19.1	12.0
CPH7%		11.5	12.9	12.9	13.7
etfSA Wealth Enhancer RA Fund	8.4	14.1			
CPH-7% Model Portfolio	9.9	15.8	16.3	14.9	16.5

Source: etfSA RA Fund Monthly Fact Sheet, April 2015



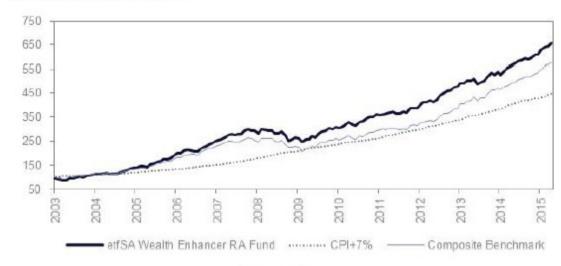
The Home of Retirement Funds

Passive (ETP) Portfolio for Benchmark Portfolio

Actual Portfolio Holdings

Asset class	Reg. 28 Category	Description	Weight (%)
SA Interest	Cash (max 100%)	Cash	3.0
bearing	Dobt (may 7E%)	RMB Inflation-linked GOVI ETF	9.2
bearing	Debt (max 75%)	New Funds GOVIETF	9.0
		BettaBeta Equally Weighted Top40 ETF	18.3
		BettaBeta Green ETF	4.4
SA Equity	Equities (max 75%)	New Fund e-RAFI INDI ETF	1.8
		RMB MidCap ETF	5.6
		Satrix Divi Plus ETF	4.8
SA Property	Immovable Property (max 25%)	Proptrax Ten ETF	16.1
	Foreign exposure	dB X-Trackers World ETF	8.5
Offshore	(max 25%)	dB X-Trackers Emerging Markets ETN	7.4
	Africa (max 5%)	StdBank Africa ETN	5.7
	Gold (max 10%)	New Gold ETF	2.7
		New Gold Platinum ETF	1.5
Commodities	Oth (50/)	New Gold Palladium ETF	0.1
	Other (max 5%)	StdBank Oil ETN	1.3
		StdBank Wheat ETN	0.7

Historical Performance



Source: etfSA RA Fund Monthly Fact Sheet, April 2015



The Home of Retirement Funds

etfSA Living Annuity Fund

- For people already in retirement or shortly to take retirement.
- Pays monthly pension, remainder remains reinvested.
- Use three RA portfolios, plus equity only (CPI +10%) portfolio.
- Total fees from 0,75% to 1,25% per annum.
- Underwritten by Prescient Life.



Contact details

Websites	www.etfsa.co.za (discretionary investments) www.etfsara.co.za (etfSA RA Fund)		
etfSA Call Centre	0861 383 721 (etfSA Investor Plan) queries@etfsa.co.za 0861 383 727 (etfSA RA Fund) rafunds@etfsa.co.za		
etfSA Management	Team: info@etfsa.co.za Jenilee Naidoo: 011 274 6170 jenileen@etfsa.co.za Mike Brown: 011 274 6171 mikeb@etfsa.co.za Sherryl Fortuin: 011 274 6172 sherrylf@etfsa.co.za Nerina Visser: 011 274 6173 nerinav@etfsa.co.za Fax: 0866 924 543		

Terms and conditions: Redistribution, reproduction, the resale or transmission to any third party of the contents of this article and this website, whether by email, newsletter, internet or website, is only possible with the written permission of etfSA. etfSA, its sponsors, administrators, contributors and product providers disclaim any liability for any loss, damage, or expense that might occur from the use of or reliance on the data and services provided through this website. etfSA.co.za is the registered trading name of M F Brown, an authorised Financial Services Provider (FSP No 39217).). etfSA.co.za is licensed to provide financial services in the following categories: Collective Investment Schemes; Shares and Securities; Retail Pension Fund Benefits; short-Term deposits; and Friendly Society Benefits. Professional Indemnity Insurance is maintained.

