Wealth Management Seminars January / February 2017

Using ETFs/ETNs in Portfolios to Build Up Your Wealth

Mike Brown

Managing Director

etfSA.co.za





Agenda

- Critical issues in wealth management.
- Why ETFs/ETNs are good wealth management tools.
- Why ETPs are good diversifiers.
- Putting it all together.
- Using ETPs as the building blocks in a strategic asset allocation multiasset portfolio.
- Actual performance of ETP multi-asset portfolio over past 5 years.
- etfSA Managed Portfolios.
- Tax Free Investment Accounts.
- Using ETPs in Retirement Fund Portfolios.



Critical Issues in Wealth Management

- Start investing as early as possible make time work for you.
- Keep investing on a regular basis debit orders are your key tool.
- Make investment a habit put away 10%-15% of your monthly income in investment products (lump sums and debit orders.

Pay yourself first!



Critical Issues in Wealth Management cont.

- Diversify your investments into different asset classes and types of investments – you can't forecast which parts of the investment market will do best, so spread your investments to take advantage of all market movements over time.
- Keep costs as low as possible:
 - Product costs
 - Trading costs
 - Intermediary costs (platforms)

- Structure costs
- Advice fees.



Why ETFs/ETNs Are Good Wealth Management Tools

They give access	Means diversification
to an index (or	• Reduces risk
portfolio) of	Lower cost
shares	
They trade on	Transparency
stockmarkets	• Low costs
	· Settlement, custodianship, reporting all built in to trading fees
	No counterparty risk.
An index is a	The market as a whole
dynamic	A sector of the market
measurement of:	A specific asset or class of investment

All available through the single trade of an ETF/ETN



Why ETPs Are Good Diversifiers

They can cover the whole equity market.

"Buy the Market in a Single Trade"

SA	Satrix 40 ETF
	 Ashburton Top 40 ETF
	 NewFunds SWIX Top 40 ETF
Global	• USA – CoreShares S&P 500 ETF
	 World – DBX Tracker MSCI World ETF

You can allocate to <u>specific</u> <u>sectors</u> of the equity market.

Industrials	Satrix INDI 25 ETF
Financials	NewFunds S&P GIVI FINI ETF
Resources	Satrix RESI 10 ETF



Why ETPs Are Good Diversifiers cont.

	Commodity ETFs	•	Gold, Palladium, Rhodium, Silver, Oil, etc.
Something completely different.	Smart Beta "Factor" Investment	•	CoreShares Low Volatility ETF CoreShares Green ETF Satrix RAFI 40 ETF
You can focus on some areas of the market		•	Ashburton MidCap ETF CoreShares DivTrax ETF PropTrax Ten ETF

Why ETPs Are Good Diversifiers cont.

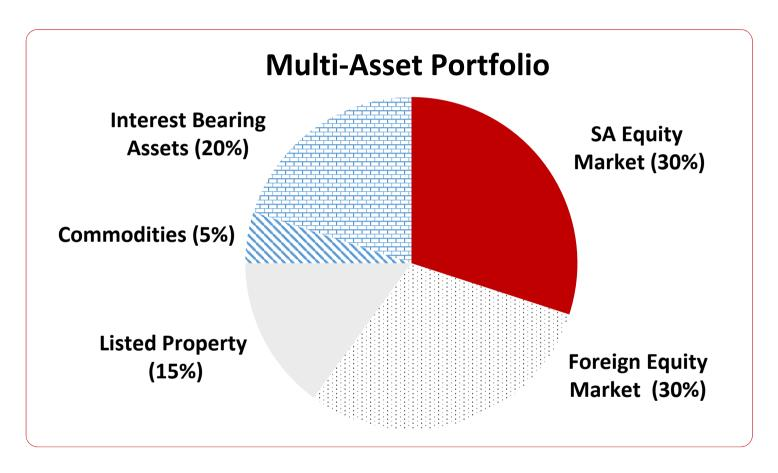
DBX Tracker Funds FTSE 100 Eurostoxx 50 **Easiest way to access foreign** China markets with no forex **Emerging Markets.** restrictions, low costs and instant liquidity. **CoreShares Global** Top 40 listed property **Property ETF** companies in the world **NewFunds GOVI** SA fixed interest bonds. **ETF** Your asset allocation requires Inflation-linked bonds. **Ashburton Govt.** exposure to bonds or other **Inflation Bond ETF** interest bearing assets? CoreShares **High yielding variable interest PrefTrax ETF** rates.

Putting It All Together


- Start with a strategic asset allocation strategy.
 - 90% of all investment performance, over time, comes from the right asset allocation.
 - Reinvest all dividends every quarter. This capitalisation of income is an important component of capital growth.
 - Resist tinkering too much with the portfolio (active asset managers, who interfere all the time, underperform the index 85% of the time).



Typical Strategic Asset Allocation Strategy



Using ETPs as the Building Blocks in a Strategic Asset Allocation Multi-Asset Portfolio



Actual Performance of ETF Multi-Asset Portfolio – Over Past 5 Years

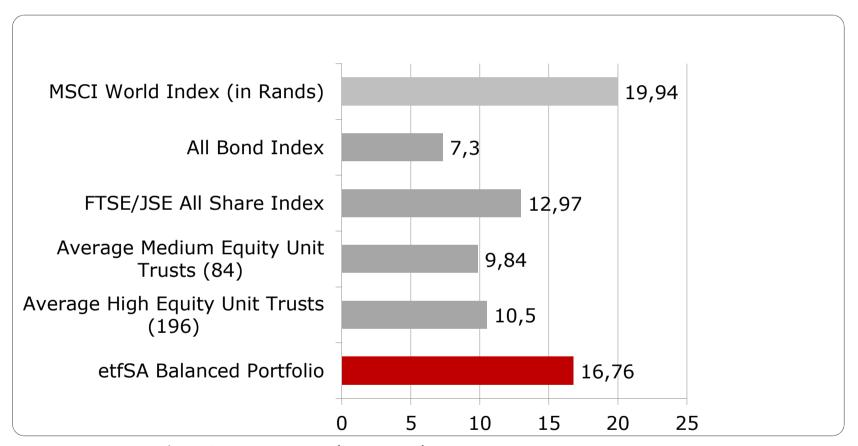
	Fund Allocation (%)	% Total Return* (per annum)	Weighted Return (% per annum)
Satrix INDI 25 ETF	15%	19,65%	2,95%
Satrix FINI 15 ETF	10%	16,41%	1,64%
CoreShares DivTrax ETF	5%	7,54%	0,38%
CoreShares S&P 500	105	25,60%	2,56%
DBX Tracker MSCI World ETF	10%	21,88%	2,19%
DB MSCI China ETN	10%	15,88%	1,59%
PropTrax Ten ETF	7,5%	18,32%	1,38%
CoreShares Global Property 40 ETF	7,5%	25,50%	1,91%
NewGold Palladium ETF	5%	11,22%	0,56%
Ashburton Govt. Inflation ETF	10%	8,65%	0,87%
CoreShares PrefTrax ETF	10%	7,25%	0,73%
Total **Total Total return with dividends reinvested.	100%		16,76%

Source: Profile Data / etfSA.co.za (30/12/2016).

Note: Historical returns may not be repeated in future.



Competitive Returns (% Total Return Per Annum) (past 5 years)



Source: Quarterly Unit Trust Survey (Dec 2016).



Indicative Multi-Asset Portfolio

	Allocation (%)	Lump Sum R100 000	Current Value* After 5 Years (R)	Debit Order (per month per ETF)	Current Value* After 5 Years (R)	Total Value (R)
Satrix INDI 25 ETF	15%	15 000	37 800	300	24 820	62 620
Satrix FINI 15 ETF	10%	10 000	20 300	300	23 130	43 430
CoreShares DivTrax ETF	5%	5 000	7 020	300	20 450	27 470
CoreShares S&P 500	10%	10 000	30 800	300	30 540	61 340
DBX Tracker MSCI World ETF	10%	10 000	26 500	300	27 630	54 130
DBX MSCI China ETN	10%	10 000	20 460	300	24 500	44 960
PropTrax Ten ETF	7,5%	7 500	17 100	300	26 600	43 700
CoreShares Global Property 40 ETF	7,5%	7 500	22 900	300	30 540	53 440
NewGold Palladium ETF	5%	5 000	9 070	300	24 030	33 100
Ashburton Govt. Inflation ETF	10%	10 000	15 150	300	21 270	36 420
CoreShares PrefTrax ETF	10%	10 000	14 900	300	21 100	36 000
Total	100%	R100 000	R222 000	R3 300 pm	R274 610	R496 610

* With	dividends reinvested.
Source:	Profile Data / etfSA.co.za (30/12/2016).
Note:	Historical returns may not be repeated in future.



Balanced Multi-Asset Portfolios

Do it yourself	etfSA Investor Plan			
Investments from	• R1000 lump sum			
	• R150 per debit order			
Total costs	· 0,35% - 0,65% management fee			
	 Stockbroker fees 0,08% per transaction 			
	 JSE levies, Strate fees, etc. 0,05% 			
Access to all JSE listed ETPs	 76 ETFs/ETNs to choose from 			

etfSA Managed Portfolios

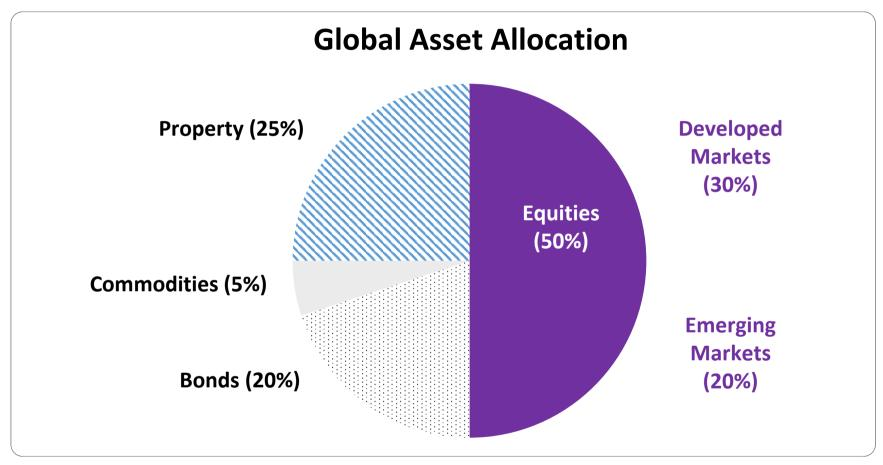
- Run under etfSA Investment Services (Pty) Ltd, a Category II FSP (License No. 40107) (formerly Resam Financial Services).
- Design bespoke ETF balanced portfolios to meet specific client requirements:
 - Capital gains
 - Capital preservation
 - Tax efficiency

- Annuity provision
- Trusts & Foundations
- Diversification
- Have capped fee of 1% per annum, which includes:
 - All transaction charges
 - Custodianship
 - Administration & client reporting

- Portfolio management
- Financial advice & consultation



Now Extended to Global ETF Portfolios



Offshore Portfolio Proposal

Product	Size				3 Year		Weighted
	(million)	Provider	Ticker	TER	Performance	Allocation	Return
	(1111111011)				(% p.a.)		(% p.a.)
Developed Market Equities							
Core S&P 500 UCITS ETF (USA)	US\$16 529	iShares	CSBX	0,07%	11,85%	10%	1,19%
High Dividend Yield ETF (USA)	US\$20 900	Vanguard	VYM	0,09%	11,21%	10%	1,12%
Core MSCI World UCITS ETF	US\$7 407	iShares	SWDA	0,20%	7,53%	10%	0,75%
						30%	
Emerging Market Equities							
China Large Cap UCITS ETF	US\$595	iShares	FXC	0,74%	4,02%	10%	0,40%
MSCI Emerging Markets UCITS ETF	US\$5 114	iShares	IEEM	0,75%	0,63%	10%	0,06%
						20%	
Bonds							
US Treasury Bond (7 + 10 years)	US\$2 703	iShares	IBTM	0,20%	5,52%	10%	0,55%
UCITS ETF							
Emerging Markets Government Bond	US\$961	Vanguard	VWOB	0,34%	10,36%	5%	0,52%
ETF							
Global Infrastructure UCITS ETF	US\$481	iShares	INFR	0,65%	5,99%	5%	0,30%
					The Her	20% ne of Exchange Trac	ed Fund ®

Offshore Portfolio Proposal cont.

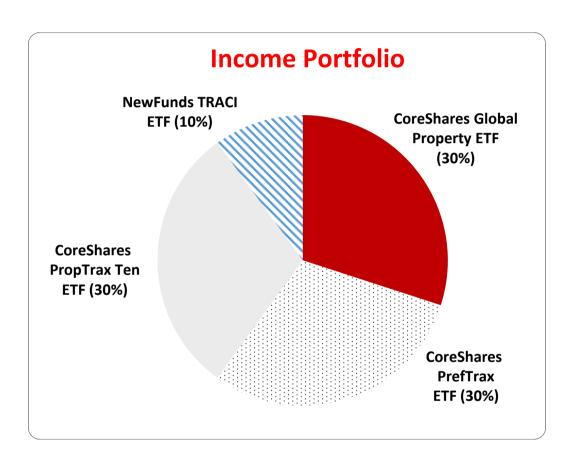
Product	Size (million)	Provider	Ticker	TER	3 Year Performance (% p.a.)	Allocation	Weighted Return (% p.a.)
Property							
US Property Yield UCITS ETF	US\$802	iShares	IUSP	0,40%	14,99%	10%	1,49%
UK Property UCITS ETF	GBP754	iShares	IUKP	0,40%	11,11%	5%	0,55%
European Property Yield UCITS ETF	EUR1 522	iShares	IPRP	0,40%	19,14%	10%	0,91%
						25%	
Commodities							
Physical Gold ETC	US\$2 110	iShares	SGLN	0,25%	-1,01%%	5%	(0,05%)
Total Annual Return (US Dollars)							8,01%
Total Annual Return (ZAR Rands)							21,51%

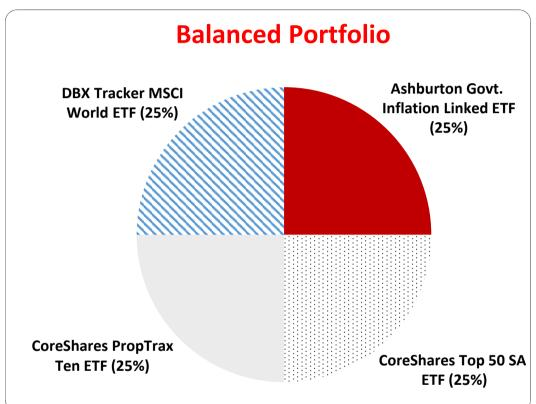
ETF Tax Free Investment Accounts

- ETF Tax Free Accounts:
 - Administered by Computershare
 - Asset management by etfSA.co.za.
- 1% per annum total costs includes all transaction fees, financial advice and administration.
- Lump sums from R1000 per ETF or portfolio
- Debit orders from R300 per month.
- Four specific risk portfolios offered.
- Or choose your own ETF from 41 eligible ETFs listed on the JSE.
- R30 000 per year limited per individual.
- R500 000 lifetime limit.
- Ideal for minor investors to build up capital for education, etc.



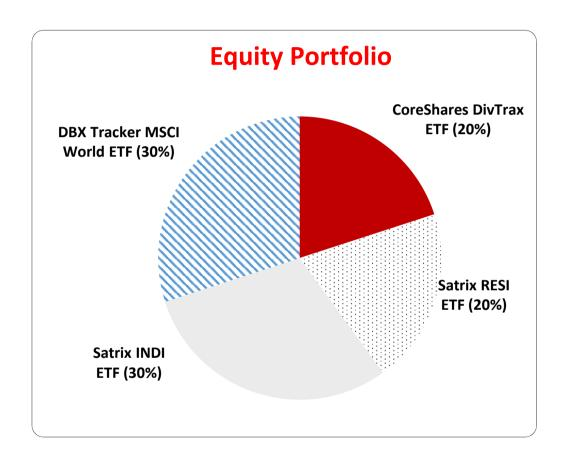
Portfolio Choices for 2017/2018 Tax Year








Portfolio Choices for 2017/2018 Tax Year cont.







Using ETFs in Retirement Fund Portfolios

- Ideal for retirement annuities:
 - Low cost
 - Cover all asset classes
 - Regulation 28 compliance can be monitored "live"
 - Very flexible and liquid for portfolio changes.
- etfSA RA Funds offers three portfolios:
 - Wealth Conservator Fund CPI +3%
 - Wealth Builder Fund CPI +5%.
 - Wealth Enhancer Fund CPI +7%
- Total cost to member of Fund = 1% per annum.
- You can transfer into and our of the etfSA RA Fund by Section 14 (with no cost from etfSA RA Fund.



What to Avoid in Retirement Annuity Funds

- Multiple Wrapper Funds
 - Umbrella Funds
 - Occupational or Professional Funds.
- RAs wrapped in insurance policies
 - Only a percentage of your contributions go to your RA
 - Only your contributions to the RA funds are tax deductible and not to the insurance portion of the policy.
 - Can adversely affect your exemption from Estate Duties.
- Loyalty schemes you have to be "loyal" until you reach retirement age, so why give up your benefits now.



What to Avoid in Retirement Annuity Funds cont.

- Money spread amongst multiple asset managers/unit trusts
 - one asset manager is much, much cheaper.
- Platform providers
 - Another layer in the cost chain.
- Undisclosed costs
 - Portfolio charges
 - Platform fees
 - Administration fees
 - Benefit management charges (13(b))

- Financial advice fees
- Consultancy fees
- Sponsor fees
- Members' share of Fund costs.



Contact Details

Discretionary Investments	0861 383 721 (etfSA Investor Plan)	info@etfsa.co.za
Tax Free Investment Accounts	0861 100 917	etfia@computershare.co.za
RA Funds	0861 383 727 (etfSA RA Fund)	rafunds@etfsa.co.za
Living Annuity Funds	011 274 6167 <u>lafunds@etf</u>	sa.co.za
Portfolio Management Service	011 274 6170 portfolios@e	tfsa.co.za
Nerina Visser	011 274 6173 <u>nerinav@etfs</u>	sa.co.za
Mike Brown	011 274 6171 <u>mikeb@etfsa</u>	ı.co.za

Terms and conditions: Redistribution, reproduction, the resale or transmission to any third party of the contents of this article and this website, whether by email, newsletter, internet or website, is only possible with the written permission of etfSA. etfSA, its sponsors, administrators, contributors and product providers disclaim any liability for any loss, damage, or expense that might occur from the use of or reliance on the data and services provided through this website. etfSA.co.za is the registered trading name of M F Brown, an authorised Financial Services Provider (FSP No 39217).). etfSA.co.za is licensed to provide financial services in the following categories: Collective Investment Schemes; Shares and Securities; Retail Pension Fund Benefits; Short-Term deposits; Friendly Society Benefits and Long-Term Insurance Category C. Professional Indemnity Insurance is maintained.

