Introduction to Exchange Traded Products (ETPs)

Presentation at: **Stocks for Frocks Webinar**25th April 2014

Mike Brown
Managing Director
etfSA.co.za



What Are Exchange Traded Products (ETPs)?

- They are securities traded on the JSE, like any other listed shares.
- They give access to a portfolio (Fund) of shares.
- The Fund typically tracks an index.



Components of FTSE/JSE Top 40 Index

Index Weights – Basket of Constituents (as at March 2014) FTSE/JSE Top 40 Index

1 132/332 10p 40 mack				
	Market Cap Weighted (%)		Market Cap Weighted (%)	
African Rainbow Minerals	0,38	Capital & Countries Prop	0,23	
Anglo Platinum Ltd	0,54	Compagnie Fin Richemont	9,66	
Anglo American Plc	6,60	Discovery	0,44	
Anglo Gold Ashanti Ltd	1,40	Exxaro Resources Ltd	0,34	
Aspen Pharmacare Hldgs	1,59	Firstrand Ltd	2,02	
Assore Ltd	0,26	Growthpoint Properties Ltd	0,80	
Barclays Africa Group	0,91	Impala Platinum Holdings	1,17	
BHP Billiton Plc	13,10	Imperial	0,57	
Bidvest Group Ltd	1,63	Investec Ltd	0,39	
British American Tobacco	3,28	Investec Plc	0,97	

Components of FTSE/JSE Top 40 Index

Index Weights – Basket of Constituents (as at March 2014) FTSE/JSE Top 40 Index			
	Market Cap Weighted (%)		Market Cap Weighted (%)
Intu Properties Plc	0,69	Remgro Ltd	1,83
Kumba Iron Ore Ltd	0,41	RMB Holdings Ltd	0,60
Life Healthcare Grp Hldgs	0,65	SABMiller Plc	9,63
Mediclinic International Ltd	0,58	Sanlam Ltd	2,00
Mondi Ltd	0,43	Sasol Ltd	6,15
Mondi Plc	1,32	Shoprite Holdings Ltd	1,26
MTN Group	7,21	Standard Bank Group Ltd	3,10
Naspers Ltd -N-	8,65	Steinhoff International Hldg	2,01
Nedbank Group Ltd	0,84	Tiger Brands Ltd	0,79
Old Mutual Plc	3,12	Vodacom Group	0,80
Reinet Inv Soc Anon	0,64	Woolworths Holdings Ltd	1,00

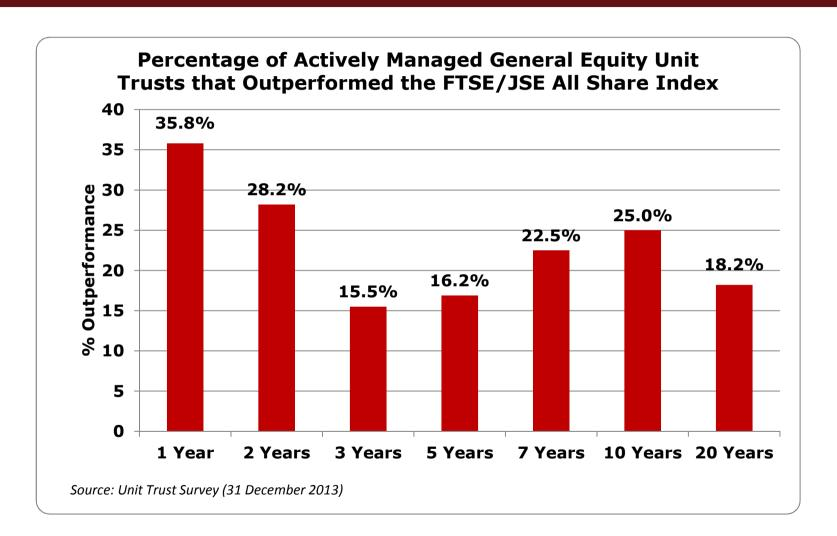
The Case for ETPs

- You buy one ETP, but you own a whole portfolio (fund) of shares.
- Although you own a whole portfolio, you only pay for one share – brokerage and JSE settlement costs are only paid once and not for every share in the portfolio.

Buy one security and own a whole "basket" of shares on the JSE.



Why You Should Be Using ETFs/ETNs



What ETFs/ETNs to buy?

Total SA equity market exposure (pure Beta)	Track the FTSE/JSE Top 40 .	Satrix 40 ETFBettaBeta EWT 40 ETF
Exposure to sectors of the market	Track Industrial, Financial, Resources, MidCap indices, etc.	Satrix INDI 25 ETFNewFunds eRAFI FINI 15 ETF
Bonds Track portfolios of SA Government bonds.		Investec zGOVI ETF
		• RMB Inflation-X ETF
Property		
indices.	indices.	Proptrax TEN ETF
-	Invest in cash/near cash	NewFunds TRACI ETF
	instruments	PrefEx ETF

Continued/...



What ETFs/ETNs to buy? (continued)

Foreign Equity Markets	Track main offshore indices in rands (rand denominated assets).	 DBX Tracker MSCI World ETF DBX Tracker MSCI USA ETF DB Emerging Markets ETN
"Smart" ETFs	Track indices with a "Theme" or "Style".	Satrix DIVI ETFSatrix RAFI 40 ETFNedbank BGreen ETF
Other Assets	Track physical commodity prices, currencies, etc.	 NewGold ETF, NewPlat ETF Standard Bank Platinum- Linker or Palladium-Linker ETNs

Sample Portfolio

(R300 per month debit order in each ETP)

Sector		Fund	Current Value* After 3 Years (R)	Current Value* After 5 Years (R)	
Broad	SA Equity	Satrix SWIX Top 40 ETF	14 950	29 560	
JSE Sec	ctors	Satrix INDI 25 ETF	16 850	36 850	
SA Bonds		RMB Inflation-X ETF	12 005	22 500	
Listed Property		Proptrax SAPY ETF 14 055		25 740	
Foreign Equity		DBX Tracker MSCI USA ETF	18 370	36 775	
TOTAL			76 240	151 425	
*	Current value (23 March 2014) for R300 per month invested in each ETF.				
Source:	etfSA.co.za / Profile Data (23/3/2014).				
Note:	Historic returns may not be replicated in future.				


Sample Portfolio

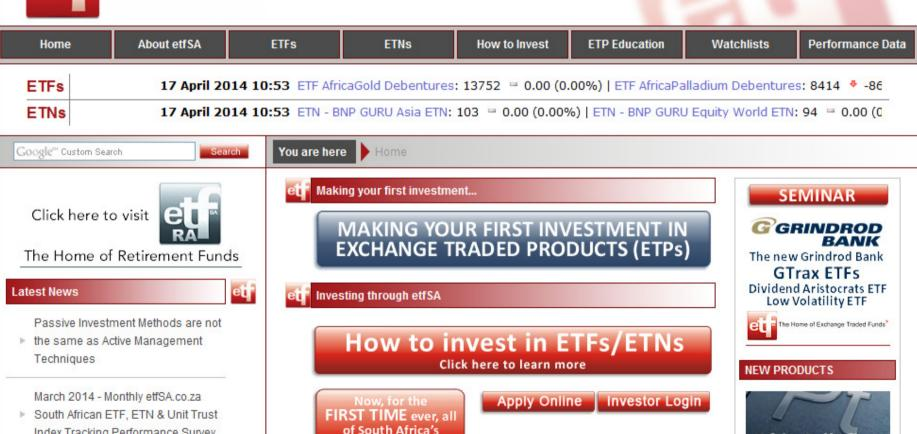
(R1000 per month debit order in each ETP)

Sector		Fund	Current Value* After 3 Years (R)	Current Value* After 5 Years (R)	
Domes	stic Equity	Satrix SWIX Top 40 ETF	49 835	98 530	
JSE Sed	ctors	Satrix INDI 25 ETF	56 170	122 835	
SA Bonds		RMB Inflation-X ETF	41 125	74 850	
Listed Property Pro		Proptrax SAPY ETF	46 850	85 800	
Foreign Equity		DBX Tracker MSCI USA ETF	61 260	122 585	
TOTAL	TOTAL		255 240	504 600	
*	Current value (23 March 2014) for R1000 per month invested in each ETF.				
Source:	etfSA.co.za / Profile Data (23/3/2014).				
Note:	Historic returns may not be replicated in future.				



Information on ETFs/ETNs





The Easiest & Most Cost Effective Way to Invest in All the FTFe/FTNe in South Africa

ETFs & ETNs on a

Continued/...

Index Tracking Performance Survey



Africa Palladium

Information on ETFs/ETNs (continued)

- South African ETF, ETN & Unit Trust Index Tracking Performance Survey
- 2013 Record Year for ETP Industry
- ETPs in 2013 PERFORMANCE ISSUES

December 2013 - Monthly etfSA.co.za

 South African ETF, ETN & Unit Trust Index Tracking Performance Survey

November 2013 - Monthly etfSA.co.za

 South African ETF, ETN & Unit Trust Index Tracking Performance Survey

October 2013 - Monthly etfSA.co.za

 South African ETF, ETN & Unit Trust Index Tracking Performance Survey

State of the South African Exchange

- Traded Product Industry Review 3rd Quarter 2013
- News Archive

Events & Services



- Absa (NewFunds), RMB, DBX Trackers, Investec, Nedbank, Proptrax, Satrix, Standard Commodity Linkers
- Transact online all ETFs/ETNs
- Low costs
- Easy Access & Switching From R300 per month
- From R1000 for lump sums

Click here to invest.

eti ETF and ETN Products

To view the product profile information and price graphs, please select the ETF/ETN product you require.

- ▶ ETF Quick Sheets
- ▶ ETF Full Fact Sheets
- ▶ ETN Quick Sheets
- ▶ ETN Full Fact Sheets
- Click here to view a brief description of the different types of ETFs/ETNs

Learn more about...

Investor Clubs / Stokvels

< click here >

Third-Party Investments





The Advantages of Using an Investment Platform for ETPs

- Will accept investments from R1000.
- Will process debit orders from R300 per month.
- Automatically reinvests dividends four times a year.
- Administration fee (0,4% 0,7% p.a.) is administered over 12 months and covers all transactions over that period.
- Will facilitate third party investments
- Ideal for Investor Clubs/Stokvels.
- Specialise in ETPs only.
- Financial advice can be provided for large portfolio investments.

Visit <u>www.etfsa.co.za</u>

Go to "How to Invest"



Retirement Annuity Portfolios for the 21st Century

Why Retirement Annuity (RA) Funds?

- Build up your own retirement fund.
- Tax deductible contributions.
- Preservation of capital cannot withdraw until at least 55 years of age.
- Tax efficient portfolio structures.
- Direct distribution of funds to beneficiaries in the event of your death.



Features of etfSA Retirement Annuity Fund

High Flexibility

- Flexible contributions
 - From R5000 lump sum
 - From R300 per month
 - R1000 for additional lump sums
- Switch between etfSA RA portfolios at no cost.
- Transfer in or out of etfSA RA Fund at no cost under Section 14 transfer.
- No penalties if you cannot continue contributions or want to change any contributions.
- Can invest directly, without financial advisor.
- Or can use financial adviser (trailing commissions of up to 1% per annum can be paid).



Features of etfSA Retirement Annuity Fund

High Flexibility

- Complete transparency in
 - Costs
 - Portfolio
 - Performance
 - Rules and benefits
- Clean costs of 1,35% per annum cover all costs
 - Asset management
 - Client administration
 - Management of fund
 - Advice
 - Dispensation of benefits.

The only RA Fund in South Africa to have full transparency.



etfSA RA Fund – Wealth Enhancer Fact Sheet

DELLADELA CPI+7% target return fund

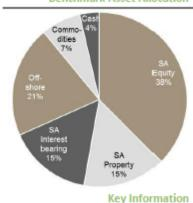
March 2014

etfSA Wealth Enhancer RA Fund



The Home of Retirement Funds

Benchmark Asset Allocation



Sector

SA Multi-asset – Medium Equity (Reg. 28 compliant) Composite Benchmark

33%ALSI+15%SAPY+10%ALBI +10%ILBI+5%STeFI+27%MXWR

Return Target

The etfSA Wealth Enhancer RA Fund aims to preserve the purchasing power of assets over time by achieving targeted returns of 7% in excess of the level of inflation (as measured by the Consumer Price Index, or CPI) over rolling three year periods, while reducing the volatility associated with market-linked investments. The fund is constructed through strategic allocations into a range of exchange traded products, exposed to different asset classes, which optimises the cost efficiency and transparency of the fund. The fund is ideal for investors who are selfemployed or already contributing to an employer's retirement fund and would like to make additional savings for retirement. The portfolio is suitable for an investor with an investment horizon of at least 15 years and beyond - it is designed to provide maximum growth in capital with a high targeted real return. The portfolio is wellsuited for risk-tolerant investors with real return objectives, seeking long term wealth creation, who in terms of their liabilities, have to earn investment returns in excess of inflation. The portfolio does not pay out dividends - any distributions received from underlying investments are automatically reinvested into the portfolio to allow for additional compounded growth.

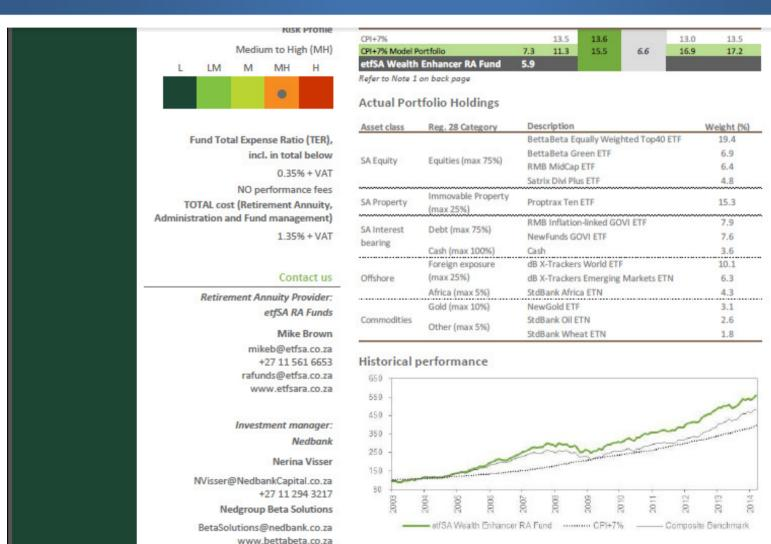
Model Portfolio Investment Returns compared to Market Performance

(%)	6m	1yr	3yrs (p.a.)	3yr Stdev	5yrs (p.a.)	10yrs (p.a.)
FTSE/JSE All Share Index (ALSI)	10.1	23.6	17.6	11.7	22.0	19.5
FTSE/JSE SA Listed Property Index (SAPY)	2.8	1.1	18.6	14.8	19.6	23.2
FTSE/JSE All Bond Index (ALBI)	1.0	0.6	9.2	6.9	9.0	9.2
BarCap Inflation-Linked Bond Index (ILBI)	2.9	-2.0	7.4	7.5	6.3	9.0

http://www.etfsara.co.za/factsheets/etfSA-RA-CPI+7-mar2014.pdf



etfSA RA Fund – Wealth Enhancer Fact Sheet



Contact details

Websites	www.etfsa.co.za – fully internet based www.etfsara.co.za (etfSA RA Fund)
	0861 383 721 (0861 ETFSA1)
etfSA Call Centre	queries@etfsa.co.za
	0861 383 727 (etfSA RA Fund)
	Tel: 011 561 6653
etfSA Management	Fax: 011 388 4674
	info@etfsa.co.za

Terms and conditions: Redistribution, reproduction, the resale or transmission to any third party of the contents of this article and this website, whether by email, newsletter, internet or website, is only possible with the written permission of etfSA. etfSA, its sponsors, administrators, contributors and product providers disclaim any liability for any loss, damage, or expense that might occur from the use of or reliance on the data and services provided through this website. etfSA.co.za is the registered trading name of M F Brown, an authorised Financial Services Provider (FSP No 39217).). etfSA.co.za is licensed to provide financial services in the following categories: Collective Investment Schemes; Shares and Securities; Retail Pension Fund Benefits; short-Term deposits; and Friendly Society Benefits. Professional Indemnity Insurance is maintained.